Notice - Advanced D.C. Motors, Inc. claims proprietary rights in the information disclosed on this drawing. It is issued in confidence for engineering information only and may not be used, in whole or in part, to manufacture anything whether or not shown hereon, reproduced or disclosed to anyone without direct written permission from Advanced D.C. Motors, Inc.

OUTLINE DIMENSIONS ARE NOMINAL UNLESS TOLERANCES ARE SPECIFIED

Advanced D.C. Motors, Inc.
PART NO. 140-07-4001 PART NO.
VOLT D.C. 24 CLASS H SERIAL NO.
RATING AU2500

-NAMELABEL STAMPED WITH ADVANCED D C PART No 140-07-4001 AND 24 VOLT
-NAMELABEL STAMPED WITH U L ID # AU2500 & CURRENT DATE IN RATING BOX
-CODE DATE STAMPED ON FRAME NEAR NAMELABEL

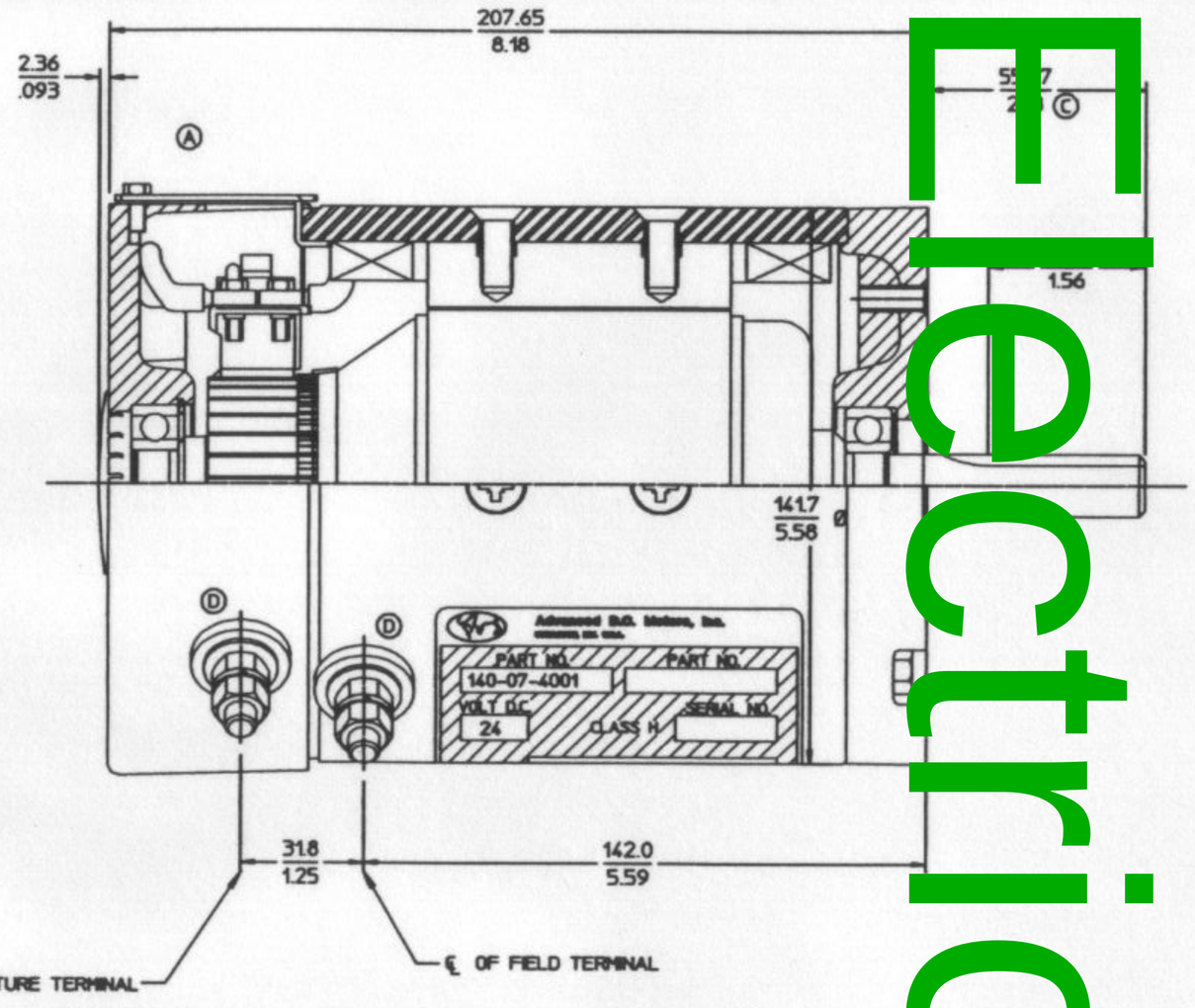

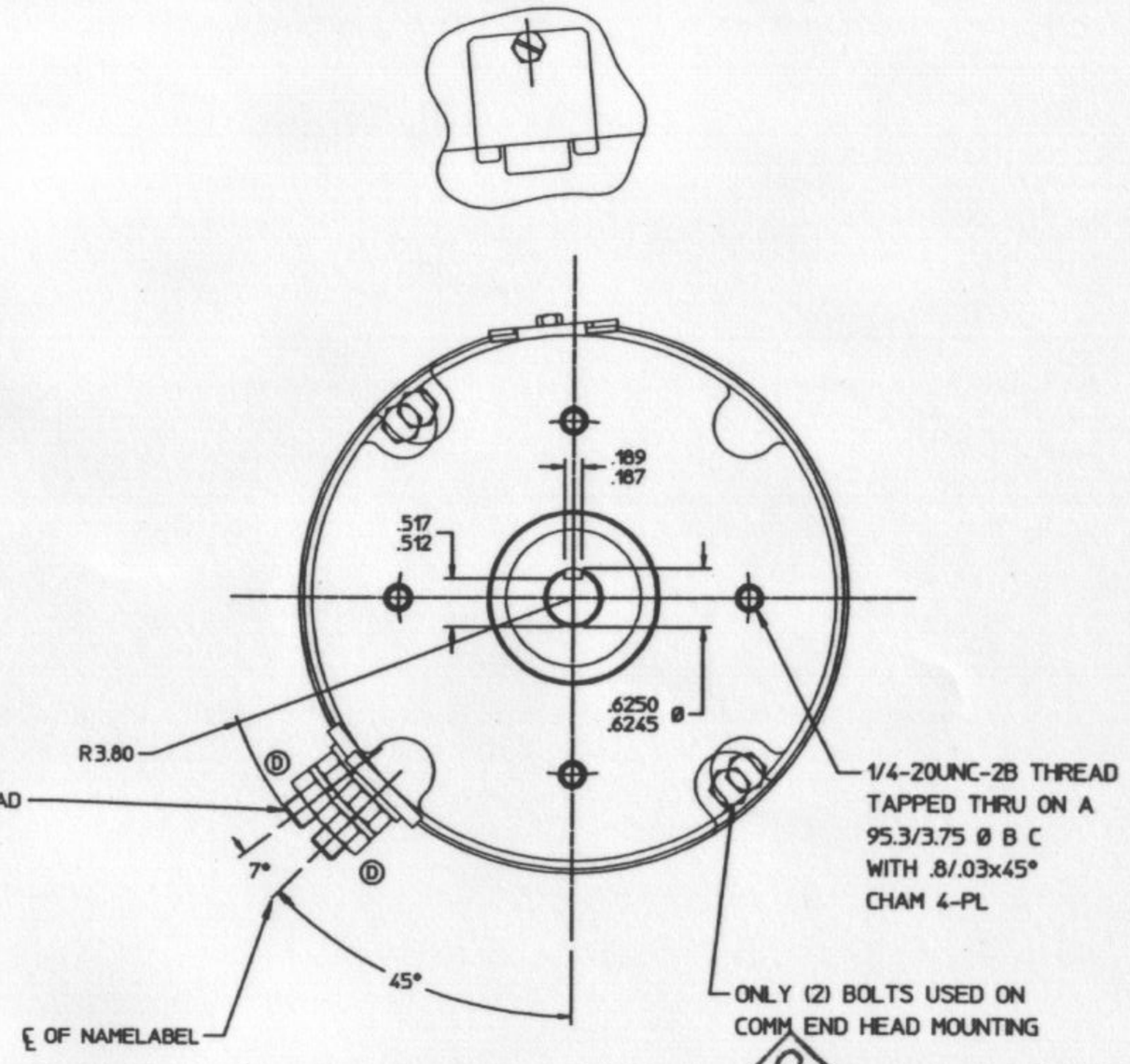

CONTROLLED DOCUMENT

EVOLVE ELECTRICS

-ROTATION- C.C.W.D.E.
-FINISH: FRAME-BLACK PAINT
END HEADS-NATURAL ALUMINUM
-DESIGNED WITH INTENT TO MEET U L SPEC# 583
LATEST EDITION FOR "EE" INDUSTRIAL ELECTRIC TRUCKS
-TEST TO CURVE: C-120

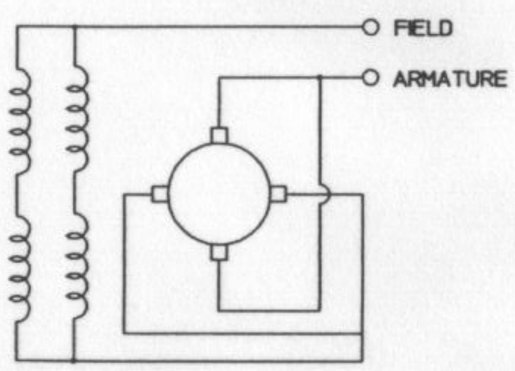

WIRING DIAGRAM

24 VOLT

MILLIMETER / INCHES OR MILLIMETER INCHES

PROJECTION THIRD ANGLE

Zone	Rev	Was	By	Date
	D	CHGD TERMS TO CONF TO DET PO0006	JDS	10-12-99
D-1	C	WAS 53.85/2.12 DIM.	PO0o1189	08-16-95
H-4	B	WAS XP-1199	RELs100	05-23-94
B-2	A	REVISED C E HEAD	RELs100	05-23-94
		REDRAWN IN CAD NO REV	MM	04-07-94

Material
Ref

This print is the property of Advanced D.C. Motors, Inc. and represents all prints previous to last revision. Do not scale - work to dimensions.

Advanced D.C. Motors, Inc.
Syracuse N.Y.

Name: TRACTION MOTOR OUTLINE

Size	Scale	Drawn	Date
D	FULL	MM	01-15-93

Part No 140-07-4001

XP-1199